

Photo Credit: Ray Mathis

Presented at the Illinois Lake Management Association and Illinois Chapter American Fisheries Society Joint Annual Conference March 2-4, 2011

A Social Assessment of the Nippersink Watershed: Maintaining What We Value

DR. JOAN M. BREHM ILLINOIS STATE UNIVERSITY

DANIELLE PASKO
ILLINOIS STATE UNIVERSITY

DR. BRIAN EISENHAUER PLYMOUTH STATE UNIVERSITY

Project Partners



Illinois Environmental Protection Agency



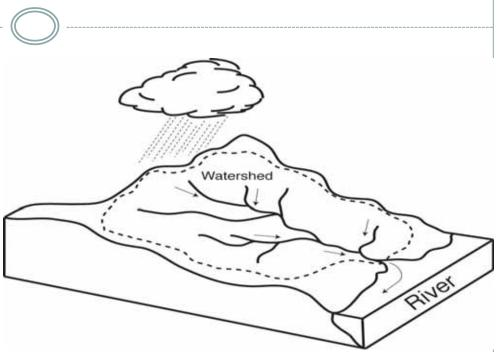


The
Nippersink
Watershed
Association

Project funded by Illinois Environmental Protection Agency 319 Grant Program

Defining a Watershed

- •Area of land that drains water, sediment, and dissolved materials to a common outlet at some point along a stream channel (Dunne and Leopold 1978)
- •In urban streams, one must consider engineered drainage networks



The Value of Watersheds

- Benefits from a watershed.
- Significance of water quality.
- The role of human values, beliefs, and behaviors in maintaining a healthy watershed.

The Nippersink Creek Watershed



Background

- Water Quality
- Watershed pollution
- Changes in the watershed
- Goal of the Survey
 - Evaluate understanding of watershed issues
 - Document knowledge and current behaviors
 - Assess support for Plan recommendations
 - Identify outreach opportunities

Research Methods

Survey Design

- Interviews with key informants helped to develop and design survey questions.
- Self-administered mail questionnaire
- EPA pilot project SIPES

Sampling

- Four subwatersheds: Wonder Lake, Lower Nippersink, Nippersink Headwaters, and Silver Creek
- o 2,400 eligible households in sample; Census blocks

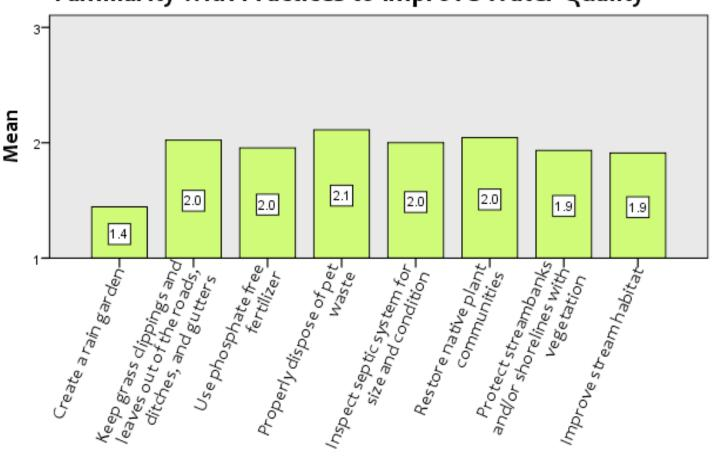
Response Rate and Addressing Non-Response Bias

- Response Rate: 25.3%
- Non-Respondent Bias
 - Non-respondent phone survey (300 households)
 - Did not include Wonder Lake residents due to lack of phone numbers
- Data Comparisons to Address Non-Response Bias
 - McHenry County ACS data
 - Non-respondent survey data

Respondent Demographics

- College education: 79% have at least some college
- Median age: 57 years
- Property ownership: 94% own their property
- Median length of residence: 14 years
- Lawn care use: 23% of respondents use a professional lawn service

Familiarity with Practices to Improve Water Quality



Use of BMP Practices on Personal Property

- Most commonly used practices to improve water quality:
 - Properly disposing of pet waste (60.4%), keeping roads and gutters free of grass (65.8%), septic system inspection (52.9%)
- Least commonly used practices:
 - Creating a rain garden (95% do not currently use this practice)
- Residents practice what they are most familiar with.

Factors Influencing Changes in Lawn Care and/or Storm water Practices on Own Property

- Greatest Limiting Factors (A Lot):
 - To Much Time Required for Implementation (42.3%)
 - The Need to Learn New Skils or Techniques (31.6%)
 - Lack of Available Information About a Practice (30.2 %)
- Least Limiting Factors (Not At All):
 - Restrictive subdivision covenants (50.7%)
 - No One Else I Know is Implementing The Practice (42.9.%)

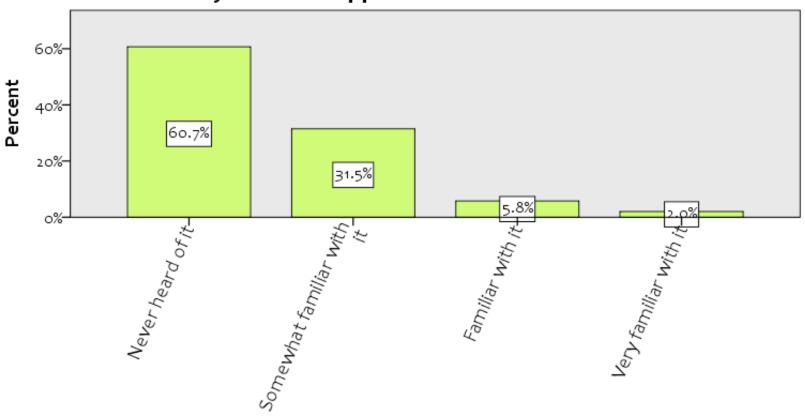
Septic Systems

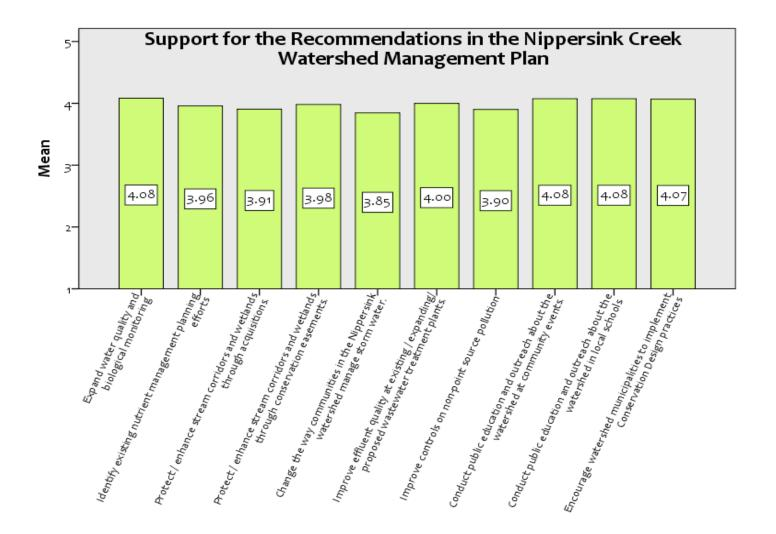
- Septic system ownership
 - 60% of respondents own a septic system
- Septic system problems
 - 13% of respondents have had some kind of problem with their septic system
- Maintenance reminders
 - An overwhelming majority (79%) of respondents do not want a service reminder from the public health department

What Do Respondents Value?

- Opinions and Beliefs Regarding Water Quality
 - Respondents agreed/strongly agreed that the way they care for their lawn and yard can influence local water quality (86.8%)
 - Respondents agreed/strongly agreed that their actions have an impact on water quality (88.4%)
 - Respondents disagreed/strongly disagreed with statements such as "It is okay to reduce water quality to promote economic development" (86.7%)

Familiarity with the Nippersink Creek Watershed Plan





Regression Analyses

- Respondent Opinions
 - Education and age most constant predictors
- Practices to Improve Water Quality
 - Plan familiarity, education, use of lawn care service
- Making Decisions for My Property
 - Income, household decision-maker
- Nippersink Creek Plan Recommendations
 - Education is the most constant predictor of support

Conclusions

- Respondents demonstrate respectable level of knowledge about water quality issues and threats within the watershed.
- Respondents see a connection between their actions, water quality, and quality of life in their community.
- 60% of respondents were not aware of watershed management plan.
- However, strong support for recommendations in the watershed plan among respondents, regardless of knowledge about the watershed management plan.

Conclusions

- Considerable room for further dissemination of the Watershed Management Plan and its recommendations.
- As knowledge of the plan increases, use of various BMP practices to improve water quality also increases (ie: proper use of lawn fertilizers).
- Opportunity to collaborate with other organizations that promote broader watershed health or water quality (ie: McHenry County Conservation District; Environmental Defenders of McHenry County; local schools and science teachers)

Final Thoughts

- Overall respondents have a strong sense of their watershed and water quality.
- Respondents recognize the significance to their overall quality of life.
- Important baseline information on barriers to specific BMP actions – helpful for the development of tailored actions to influence behavior.
- Develop and direct these tools at the community level to have the greatest impact.

For More Information

- Dr. Joan M. Brehm, Illinois State University
 - jmbrehm@ilstu.edu
- Randy Stowe, Nippersink Creek Watershed Manager
 - ▼ rjstowe@gmail.com
- Nippersink Creek Watershed website (full Executive Summary Report available as PDF file)
 - http://www.nippersink.org/